

USASK RESIDENCE MOVE-IN GUIDE

WINTER 2022



DO I NEED TO BE FULLY VACCINATED BEFORE MOVING IN-TO RESIDENCE?

As **announced** by the University of Saskatchewan – all students living in Residence, attending in-person learning and/or working at a USask location will be required to **provide proof** that you are fully vaccinated through the Vaccine Status channel in **PAWS** with having received two doses of a WHO approved vaccine before you will be provided with your move-in keys and package.

HOW DO I KNOW IF I AM FULLY VACCINATED?

USask defines "fully vaccinated" when an individual has received:

- **1.** The full series of a COVID-19 vaccine authorized by **Health Canada**, or any combination of these Health Canada approved vaccines: Pfizer-BioNtech, Moderna, AstraZeneca/COVISHIELD and Janssen/Johnson & Johnson
- 2. One or two doses of a COVID-19 vaccine not authorized by Health Canada, followed by one dose of a COVID-19 mRNA Health Canada approved vaccine (Pfizer-BioNtech, Moderna).
- **3.** Three doses of a COVID-19 vaccine not approved by Health Canada.

In all instances, the last required dose of the COVID-19 vaccine must have received at least 14 days ago to be considered fully vaccinated. Example: if an individual receives the final dose on December 1, 2021 – they will be considered fully vaccinated on December 15, 2021 and able to move-in to Residence on December 15.

WHEN DO I NEED TO PROVIDE PROOF THAT I AM FULLY VACCINATED?

To successfully prepare for our Term 2 move-in process, Residence requires all incoming students to **provide proof** of full vaccination through the Vaccine Status channel in **PAWS** at their earliest opportunity and NO LATER than December 15, 2021, to allow adequate time for USask to verify your documents and provide Residence with approval to facilitate your move-in process.

Please note, Move-In packages will not be provided to students who have failed to submit their **verification documentation** or miss the deadline of December 15, 2021.

QUESTIONS?

If you have any questions or concerns regarding the proof of vaccination requirements, please email **covid19@usask.ca**. For questions regarding Residence, please email **residence@usask.ca** or call 306.966.6775.



This Move-In information guide will provide you with all of the information that you need to know about Residence Move-In.

Get ready for one of the most memorable years of your life!

WELCOME TO USASK RESIDENCE

I would like to take this opportunity to extend a warm welcome to our incoming residents.

Over the past few years, we have made a number of significant improvements to the services that we provide to our residents, as we understand that there is a direct correlation between a student's academic success and their experience living on campus. Our commitment to the success of our residents can be seen in the variety of programming that we offer, our amenities and services, the quality of our meals on campus and in the value of our resident tutoring and support structure.

We remain committed to the continuous development of the residence experience in order to make a lasting, memorable and positive impact.

I wish you all the best in your studies and in your new home on campus at the University of Saskatchewan.

George Foufas, Director, Consumer Services



VOYAGEUR PLACE RESIDENTS

Tuesday, January 4, 2022

Residence Services Office 128 Saskatchewan Hall 91 Campus Drive

Move In will take place from 10 am - 4 pm

Move-In will be located at the Residence Services Office located in Saskatchewan Hall, on Usask Campus. Enter campus via College Drive to Campus Drive.

GRADUATE HOUSE & COLLEGE QUARTER RESIDENTS

Tuesday, January 4, 2022

Graduate House Lobby 1593 Aird Street

Move In will take place from 10 am - 4 pm

SEAGER WHEELER, ASSINIBOINE, WOLLASTON AND SOURIS HALL RESIDENTS


Tuesday, January 4, 2022

Seager Wheeler Residence Services Office 103 Cumberland Avenue South

Move In will take place from 10 am - 4 pm

Please note, the Residence Services Office will be closed over the holiday break between December 24 and January 3 (inclusive) and are unable to accommodate early arrival requests for Term 2 between these dates.

Please ensure that you are making travel arrangements that coincide with the January 4, 2022 Move-In Date.



NEW TO USASK?

Take advantage of the maps feature at usask.ca/maps to find your way around!

PARKING FOR MOVE-IN

Parking will be available in Lot 1 located in front of Place Riel. There are also several other pay lots around campus, as well as at Stadium Parkade and metered spaces around campus. View a list of USask pay lots and prices at parking.usask.ca. Download the University of Saskatchewan PayByPhone app to easily pay for metered parking at the following link: usask.ca/ parking/public/metered-or-pay-by-space-parking/ PayByPhone.php

Due to the heavy volume of vehicles in the lots surrounding the buildings, residents will be provided a maximum of 45 minutes to unload their vehicles. Once you've removed all of your belongings from your vehicle, it is recommended that you park at the nearby Stadium Parkade on College Drive, which has an affordable full-day parking rate, or at any of the metered or pay lots around campus. As a reminder, parking in accessibility parking spaces is prohibited.

Residents interested in purchasing a parking pass for the Winter term will need to email parking@usask.ca.

For information regarding parking availability and the process of securing campus parking, please visit Student Parking, available on the Parking and Transportation Services website for further details.

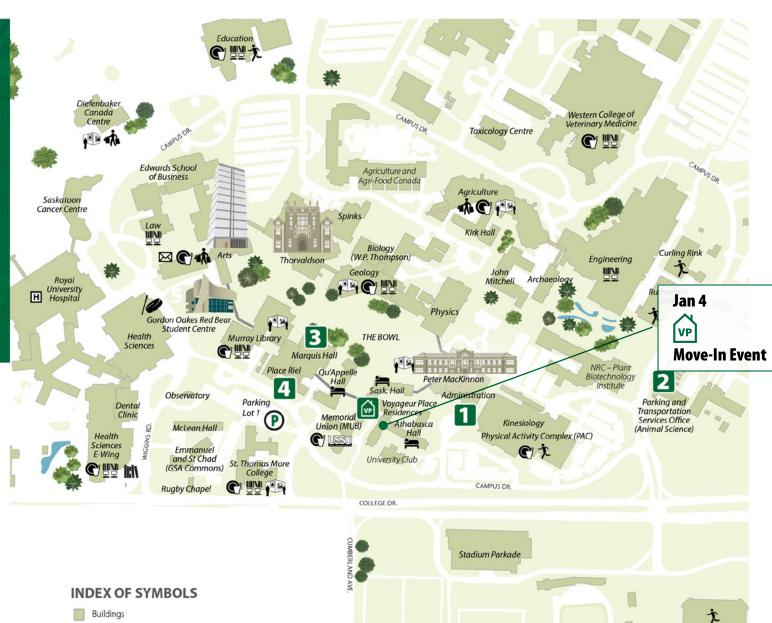
MOVE IN PROCESS

- 1. Please arrive to campus during your assigned move in window.*
- 2. Proceed to the Move-In Event and follow the directional signage.
- Obtain your Move-In package.
- 4. Continue to your Residence building and begin moving in!

*Please ensure that you have made all travel, hotel & flight arrangements to coincide with the Move-In dates & times listed. Move-In will not be available outside of these hours.

GUIDELINES

- 1. Please ensure that you & any helpers assisting you with your move in are wearing a mask.
- 2. Practice social distancing with other students, their quests & Residence staff.
- 3. Please follow all posted signage and guidelines at your move-in event and within your Residence building.
- 4. Please ensure to sanitize your hands prior to entering Residence buildings.



— Underground pedestrian tunnel

Information centre

ΒÌ ATM Bookstore

€ Food

Retail services

Healthcare H Hospital

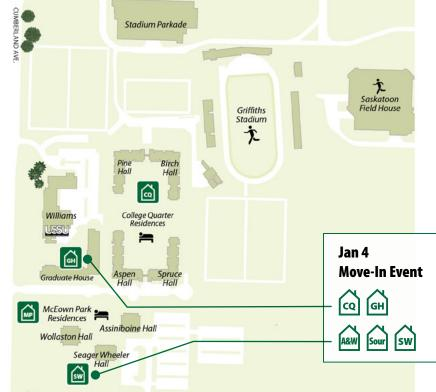
Sport/Fitness facility Student service

Transit hub

Library Museum/Galler

USSU Centre

Parking



HOW DO I ACCEPT THE TERMS OF MY RESIDENCE AGREEMENT BEFORE I MOVE IN?

STEP '

Residence Agreements for the Winter Term are available to accept electronically through your Residence Housing Portal. Before accepting, you are required to read and understand the formal terms of your Residence Agreement. A copy of the Residence Agreement will be emailed to you following your acceptance. A draft is also available on the Residence Services website at all times.

STEP 2

Log in to the Residence Housing Portal once you have received an email that Residence Agreements are available.

STEP 3

Go to your Residence Application.

STEP 4

On the application step entitled "Residence Agreement," read all of the information provided, check the check box to agree to the terms, sign the Agreement, and click the **SAVE & CONTINUE** button at the bottom of the screen.

UNIT CONDITION REPORT

All residents are required to submit an online Unit Condition Report (UCR) within seven days of Residence Move-In. Please remember that each resident has to complete this for their individual accommodation and there is a fee if the form is not submitted within seven days.

If you encounter any maintenance issues in your unit, please submit a maintenance work ticket through the Residence Housing Portal (under the Maintenance Tab).

WHAT ELSE DO I NEED BEFORE I MOVE-IN?

UNIVERSITY OF SASKATCHEWAN STUDENT ID CARD

Make sure to pre-order your student ID card through Paws. You will need to be registered in classes and have an NSID to do this. Your student ID card will become your room key and will hold your meal plan/RCC funds!

We encourage all students to order their Student ID prior to December 15, so that their student cards will be available on Move-In Day. If you have not ordered your Student ID by this deadline, you will be provided with a temporary key card and will be required to visit the Residence Office in January to have your Student ID coded for you room.

TENANT INSURANCE

All residents must obtain personal tenant insurance to cover their own personal belongings in the event of a building flood or fire.

Make sure to find out if you are covered under your parent's home insurance policy first.

OBTAINING YOUR TRANSIT U-PASS

The U-Pass is a Saskatoon Transit bus pass that can be activated and used with your smart phone. To find out bus schedules, what buses to take and where the bus stops are, use the **Transit app** or visit **saskatoontransit.ca**.

TO ACTIVATE OR APPLY TO OPT-OUT

Undergraduate students should visit the **USSU U-Pass** page and graduate students should visit the **GSA U-Pass** page for more information on how to activate their U-Pass or to apply to opt-out.

FOR MORE INFORMATION

For more information, please email **contactus@ussu.ca** (USSU U-Pass) or email **gsa.admn@usask.ca** (GSA U-Pass).



RESIDENT ASSISTANTS (RAS)

Resident Assistants (RAs) are student staff members that are the first point of contact for residents. Dedicated Winter RAs are ready to answer your questions and can direct you to any campus location if needed.

RAs can support me by:

- Providing roommate meetings
- Providing programming in my residence to help me meet others and connect with my residence community
- Assisting me with challenges, conflicts, personal difficulties, service referrals and more
- Assistance if I've locked myself out of my unit between 7pm and 7am

RESIDENCE AGREEMENT AND RESIDENCE HANDBOOK

Along with the conditions outlined in your Residence Agreement, residents are strongly encouraged to review the Residence Handbook available at all times on the Residence website.

The Residence Handbook provides important information pertaining to your residency. Please also remember to accept the terms of your Residence Agreement in the Residence Housing Portal prior to Move-In. Any residents that are not enrolled, or have not signed their Agreement will not be provided keys on Move-In day.



A NOTE ON DELIVERY FOR PHARMACEUTICAL ITEMS

Living on campus gives you multiple advantages and makes life a lot easier: One being that you can have all your prescriptions transferred and filled at the local Pharmacy right on campus.

If you are unable to have your prescriptions filled locally, you may have prescriptions, medicine and/or other pharmaceutical items shipped to The Medicine Shoppe Pharmacy in Place Riel. This ensures that these items are being dealt with appropriately, including the capacity for

The Residence Office accepts packages as an additional service to Voyageur Place students. However, we shall not be liable for any loss or damage to a parcel's contents including, but not limited to, items of a perishable nature (e.g. prescriptions, meal delivery packages, home-made treats).

correct storage of items which are not collected on the same day. This option is available only through working with Pharmacy staff. Deliveries for students with whom no prior arrangement has been made will be returned to sender.

It is the responsibility of each resident to make the appropriate arrangements and this can be done by contacting the pharmacy on campus to discuss which option best suits your needs. Please contact the Medicine Shoppe directly with any questions.

The Medicine Shoppe Pharmacy 343

122-1 Campus Drive (main floor of Place Riel) University of Saskatchewan Saskatoon, SK S7N 5A3 Telephone: 306-668-2256

Fax: 306-668-2257

Email: carla@campusmedicineshoppe.ca



WHAT TO BRING WITH YOU TO USASK RESIDENCE

NECESSITIES

- ☐ Health care card and any personal medications/ prescriptions
- ☐ Glasses, contacts etc.
- ☐ Important documents (e.g. passport)
- ☐ Contact information for family and friends

KITCHEN SUPPLIES

- ☐ Small amount of nonperishable spices/dry ingredients from home (that may not be available in Saskatoon)
- ☐ Tea/coffee
- ☐ Cups/mugs
- ☐ Plates/bowls
- ☐ Cooking utensils/ cutlery/chopsticks
- □ Pots/pans

- ☐ Microwave (not applicable to Grad House)
- ☐ Mini fridges are permitted
- ☐ Groceries

BATHROOM SUPPLIES

- ☐ Toothpaste/brush, soap, shampoo/conditioner
- ☐ Your preferred non-prescription medications (headache remedy or cough syrup)
- ☐ Towels/face cloths
- ☐ Toilet paper
- ☐ Environmentally friendly cleaning supplies

CLOTHING

- ☐ Clothing for all seasons that can be layered
- ☐ Warm clothing for winter (winter coat, mitts, boots)
- ☐ Sturdy outdoor shoes

BEDROOM SUPPLIES

- ☐ Bedding: linens and comforter for twin XL mattress and pillow
- ☐ Laundry bag/basket and laundry detergent
- ☐ Toiletry items such as hair dryer/curling iron that operate on 110 Volts (60Hz and fit into
- Canadian outlets) □ Alarm clock

MISCELLANEOUS

- ☐ School supplies
- ☐ Study lamp
- ☐ Clothes hangers
- ☐ Power adapter
- ☐ Internet cable (if applicable)
- ☐ Power bar with surge protection



The following items are not permitted in Residence and so we ask that you please do not bring them with you. This list is not all-inclusive. If you would like further information, please view the Residence Handbook, or contact the Residence Services Office in advance of moving in.

- Stereo speaker systems
- Candles, incense, fireworks, sparklers, etc.
- · Weapons of any kind including guns, knives, axes, pellet/BB guns and hunting or air rifles
- · Hazardous chemicals/labs (the production of alcohol is also prohibited)
- Room heating devices or alcohol lamps
- · Illegal substances
- Large furniture pieces (applicable to College Quarter, Graduate House and Seager Wheeler)
- Air conditioners
- Deep freeze/freezers

RESIDENCE PAYMENTS

Visa, MasterCard and Amex payments can be made via Residence Housing Portal through PAWS. Residence payments can be made in-person at our office with debit, cheque and cash. Rent payments are accepted Monday through Friday between the hours of 8:30 am and 4 pm.

MARQUIS MEAL PLANS

Residents of College Quarter, Graduate House and McEown Park can purchase full meal plans at Marquis Culinary Centre if they'd like to take advantage of the daily nutritious meals that are deliciously prepared by our team of talented chefs and culinary staff. If you are interested, please visit the **Culinary Services** for more information and check out their menu items featured daily!

TUITION PAYMENTS

Avoid payment lineups and easily pay your tuition online through your PAWS Tuition and Fees Channel.

THE RESIDENCE SERVICES OFFICE

Located on the main floor of Saskatchewan Hall (128 Saskatchewan Hall, 91 Campus Drive), our friendly team of residence services professionals can help you with any of the items below and much more. Contact the Residence Services Office at anytime to speak with an experienced member of our team!

Questions about your hall
Assistance with Residence applications
Rent and ROAF payments (can also be made online)
Rent payment deadlines (September 8, 2021)

Understanding the terms of your Residence Agreement

Unit transfers

Connecting you with RAs or Student Life Coordinators
Assistance with the Residence Housing Portal
and forms

