
UNIVERSITY OF SASKATCHEWAN

UNIVERSITY OF SASKATCHEWAN RESIDENCE MOVE-IN GUIDE FALL/WINTER 2019-2020

WELCOME TO RESIDENCE



I would like to take this opportunity to extend a warm welcome to our Fall/Winter residents.

Over the past few years, we have made a number of significant improvements to the services that we provide to our residents, as we understand that there is a direct correlation between a student's academic success and their experience living on campus. Our commitment to the success of our residents can be seen in the variety of programming that we offer, our amenities and services, the quality of our meals on campus and in the value of our resident tutoring and support structure.

We remain committed to the continuous development of the residence experience in order to make a lasting, memorable and positive impact.

I wish you all the best in your studies and in your new home on campus at the University of Saskatchewan.

George Foufas, Director, Consumer Services

RESIDENCE MOVE-IN DATES



This Move-In Information Guide will provide you with all of the information that you need to know about Residence Move-In.

Get ready for one of the most memorable years of your life!

Residence Services

FRIDAY, AUGUST 30, 2019

Voyageur Place, College Quarter and Seager Wheeler Hall Move-In Date Marquis Hall 9:00a.m. – 4:00p.m.

TUESDAY, SEPTEMBER 3, 2019

Graduate House, Assiniboine Hall, Wollaston Hall and Souris Hall Move-In Date

Residence Services Office 9:00a.m. - 4:00p.m.

WHERE IS RESIDENCE MOVE-IN?

MARQUIS CULINARY CENTRE



The Residence Move-In Process will be held at the Marquis Culinary Centre on August 30, 2019 for residents moving into College Quarter, Voyageur Place, Seager Wheeler. Please enter via the main Place Riel entrance (91 Campus Drive) and use the large stairway leading up to Marquis Culinary Centre near both the UofS Bookstore and Tim Horton's.

WHERE IS RESIDENCE MOVE-IN?

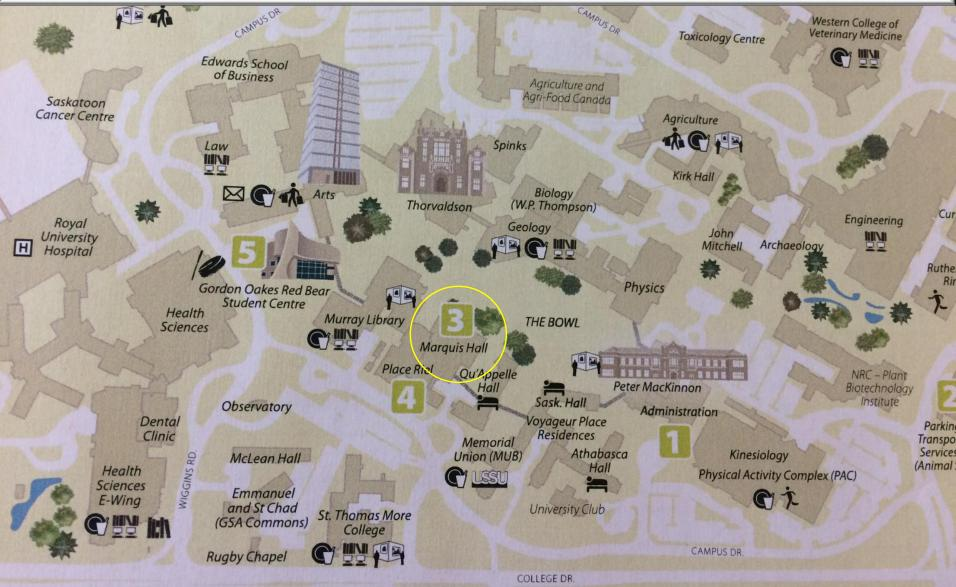


The Residence Move-In Process will be held at the Residence Services Office, located at 128 Saskatchewan Hall on September 3, 2019 for residents moving into Graduate House, Assiniboine Hall, Wollaston Hall and Souris Hall. Please enter the main entrance of Voyageur Place for access.

NEW TO THE UNIVERSITY OF SASKATCHEWAN?

Education

Take advantage of the maps feature on the University of Saskatchewan website for a <u>map of campus</u> to find your way around!



PARKING FOR MOVE-IN



Parking will be available in Lot 1 located in front of Place Riel (the main entrance and access to Marquis Culinary Centre). There are also several other pay lots around campus, as well as at Stadium Parkade and metered spaces around campus. <u>View List of UofS Pay Lots</u> and Prices. Download the University of Saskatchewan PayByPhone App to easily pay for metered parking at the following link:

https://www.usask.ca/parking/public/metered-or-pay-by-space-parking/PayByPhone.php

Due to the heavy volume of vehicles in the lots surrounding the buildings, residents will be provided a maximum of 45 minutes to unload their vehicles. Once you've removed all of your belongings from your vehicle, it is recommended that you park at the nearby Stadium Parkade on College Drive, which has an affordable full-day parking rate, or at any of the metered or pay lots around campus. As a reminder, parking in accessibility parking spaces and on lawns is prohibited.



RESIDENT ASSISTANTS (RAs)



Resident Assistants (RAs) are student staff members that are the first point of contact for residents. During the Residence Move-In process, RAs will be wearing green vests and will be ready to answer questions and can direct you to any campus location. RAs cannot help you with lifting items, so please bring your heavier items in rolling suitcases if you can.

RAs can support me by:

 Providing roommate meetings
Providing programming in my Residence to help me meet others & connect with my Residence community
Assisting me with challenges, conflicts, personal difficulties, service referrals and more!
Assistance if I've locked myself out of my unit between 7pm and 7am!

Along with the conditions outlined in your Residence Agreement, residents are strongly encouraged to review the <u>Residence</u> <u>Handbook</u> available at all times on the Residence website.

The Residence Handbook provides important information pertaining to your residency. Please also remember to accept the terms of your Residence Agreement in the Residence Housing Portal prior to Move-In. Any residents that are not enrolled, or have not signed their Agreement

will not be provided keys on Move-In

RESIDENCE AGREEMENT AND RESIDENCE HANDBOOK

HOW DO I ACCEPT THE TERMS OF MY RESIDENCE AGREEMENT BEFORE I MOVE IN?

Step 1 - Residence Agreements will be made available to students in late July of each year. Before accepting, you are required to read and understand the formal terms of your residence agreement. A copy of the Residence Agreement will be emailed to you following your acceptance. A draft is also available on the <u>Residence</u> <u>Services</u> website at all times.

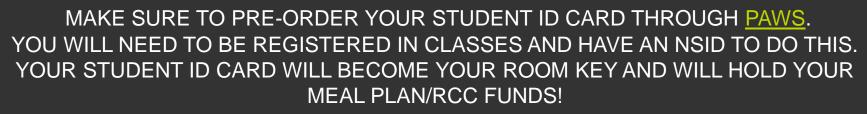
Step 2 - Login to the **<u>Residence Housing Portal</u>**

Step 3 - Go to your Residence Application

Step 4 - On the application step entitled "Residence Agreement Summary" click the I ACCEPT button at the bottom of the screen.

WHAT ELSE DO I NEED BEFORE I MOVE-IN?

UNIVERSITY OF SASKATCHEWAN STUDENT ID CARD





THE CARD OFFICE WILL SEND YOUR PRE-ORDERED STUDENT ID CARD DIRECTLY TO RESIDENCE SERVICES, SO THAT YOU CAN PARTAKE IN THE RESIDENCE EXPRESS MOVE-IN PROCESS!

TENANT INSURANCE



All residents must obtain personal tenant insurance to cover their own personal belongings in the event of a building flood or fire.

Make sure to find out if you are covered under your parent's home insurance policy first.

TIP

WHAT TO BRING TO RESIDENCE

NECESSITIES

- Health Care card and any personal medications/prescriptions
- ✓ Glasses, contacts etc.
- ✓ Important documents (e.g. passport)
- Contact information for family and friends

KITCHEN SUPPLIES (Not required by Voyageur Place residents)

- Small amount of non-perishable spices/dry ingredients from home (that may not be avail in Saskatoon)
- ✓ Tea/Coffee
- ✓ Cups/mugs
- ✓ Plates/bowls
- ✓ Cooking utensils/cutlery/chopsticks
- ✓ Pots/pans
- ✓ **Microwave** (not applicable to Grad House)
- Mini fridges are permitted
- ✓ Groceries

BATHROOM SUPPLIES

- ✓ Toothpaste/brush, soap, shampoo/conditioner
- ✓ Your preferred non-prescription medications (headache remedy or cough syrup)
- ✓ Towels/face cloths
- ✓ Toilet paper
- ✓ Environmentally friendly cleaning supplies

CLOTHING


- ✓ Clothing for all seasons that can be layered
- ✓ Warm clothing for winter (winter coat, mitts, boots)
- ✓ Sturdy outdoor shoes

BEDROOM SUPPLIES

- ✓ Bedding: linens & comforter for Twin XL mattress
- ✓ Laundry bag/basket and laundry detergent
- ✓ Toiletry items such as hair dryer/curling iron that operate on 110 Volts (60Hz and fit into Canadian outlets)
- ✓ Alarm clock

MISCELLANEOUS

- ✓ School supplies
- Study lamp
- ✓ Clothes hangers
- ✓ Power adapter
- Internet cable (if applicable)
- Power bar with surge protection



WHAT <u>NOT</u> TO BRING TO RESIDENCE

The following items are not permitted in Residence and so we ask that you please do not bring them with you. This list is not all-inclusive. If you would like further information, please view the Residence Handbook, or contact the Residence Services Office in advance of moving in.

- × Stereo speaker systems
- × Voyageur Place residents: small appliances/heating appliances such as microwaves, hot plates, toasters, toaster ovens, deep fryers, rice cookers and bread makers. These items are fire hazards and would be considered a breach of the Residence Agreement should one be found in your room.
- × Candles, incense, fireworks, sparklers etc.
- × Weapons of any kind including guns, knives, axes, pellet/BB guns and hunting or air rifles or replicas there of
- × Hazardous chemicals/labs (the production of alcohol is also prohibited)
- × Room heating devices or alcohol lamps
- × Pets
- × Illegal substances
- × Large furniture pieces (applicable to College Quarter, Graduate House, Voyageur Place and Seager Wheeler)
- × Air conditioners
- × Deep freeze/freezers




OBTAINING YOUR TRANSIT U-PASS



Residents can obtain their 2019-2020 Term U-Pass stickers following the Residence Move-In process.

After you obtain your Residence keys, please proceed to the USSU Information Centre in Place Riel to obtain your U-Pass on the scheduled Move-In days. The U-Pass goes into effect on September 1st.

UNIT CONDITION REPORT



All residents are required to submit the online <u>Unit Condition Report</u> within 7 days of Residence Move-In. Please remember that each resident has to complete this for their individual accommodations and there is a fee if the form is not submitted within 7 days. If you encounter any maintenance issues in your unit, please submit a maintenance work ticket through the <u>Residence Housing Portal</u> (under the Maintenance Tab).

PARENT/GUARDIAN NEWSLETTER

The Parent/Guardian Newsletter is a great way for parents to stay updated on what is happening in Residence! Sent at the beginning of each term, this newsletter includes important information for parents, key dates, payment options and Residence events.

The <u>Parent/Guardian Newsletter simulations</u> <u>page</u> is available on the Residence Services website.

TUITION PAYMENTS

Avoid payment lineups and easily pay your tuition online through your PAWS Tuition and Fees Channel before the Term 1 tuition deadline of September 30, 2019. <u>Student</u> <u>Accounts</u> is open during regular business hours Monday through Friday between 8:30am and 4:30pm. Students can pay in-person using cheque or debit card on the main floor in the Administration Building, 105 Administration Place.

MARQUIS MEAL PLANS



The Voyageur Place residency already includes a full meal plan. However, residents of College Quarter, Graduate House and McEown Park can also purchase full meal plans at Marquis Culinary Centre if they'd like to take advantage of the daily nutritious meals that are deliciously prepared by our team of talented chefs and culinary staff. If you are interested, please visit the <u>Culinary Services</u> website for more information and check out their menu items featured daily!

WELCOME WEEK

Welcome Week is a full week of daily events that are designed to provide residents with opportunities to meet each other, connect with their neighbors, ask questions and familiarize themselves with support services on campus and in Residence!

RA Words of Wisdon

THE RESIDENCE SERVICES OFFICE

Located on the main floor of Saskatchewan Hall (128 Saskatchewan Hall, 91 Campus Drive), our friendly team of Residence Services professionals can help you with any of the items below and much more. Contact the Residence Services Office at anytime to speak with an experienced member of our team!

- ✓ Questions about your Hall
- Assistance with Residence Applications
- ✓ Rent and ROAF payments (can also be made online)
- ✓ Rent payment deadlines (Term rent due Sept 15th)
- ✓ Understanding the terms of your Residence Agreement
- ✓ Unit Transfers
- Connecting you with RAs or Student Life Coordinators
- Assistance with the Residence Housing Portal and forms

*Please note that the main Residence Services Office will be closed during the Residence Move-In process on August 30, 2019 .Please visit our satellite office that will be setup at the Marquis Culinary Centre on this day.

