















This Move-In information guide will provide you with all of the information that you need to know about Residence Move-In.

Get ready for one of the most memorable years of your life!



I would like to take this opportunity to extend a warm welcome to our incoming residents.

Over the past few years, we have made a number of significant improvements to the services that we provide to our residents, as we understand that there is a direct correlation between a student's academic success and their experience living on campus. Our commitment to the success of our residents can be seen in the variety of programming that we offer, our amenities and services, the quality of our meals on campus and in the value of our resident tutoring and support structure.

We remain committed to the continuous development of the residence experience in order to make a lasting, memorable and positive impact.


I wish you all the best in your studies and in your new home on campus at the University of Saskatchewan.

George Foufas, Director, Consumer Services

USASK RESIDENCE MOVE-IN GUIDE

Spring/Summer 2020

RESIDENCE MOVE-IN DATES	1
SPRING/SUMMER ROOM TRANSFER	2
OBTAINING YOUR TRANSIT U-PASS	3
PARKING FOR MOVE-IN	3
RESIDENT ASSISTANTS (RAS)	4
RESIDENCE AGREEMENT AND RESIDENCE HANDBOOK	4
HOW DO I ACCEPT THE TERMS OF MY RESIDENCE AGREEMENT BEFORE I MOVE IN?	5
WHAT ELSE DO I NEED BEFORE I MOVE-IN?	5
UNIT CONDITION REPORT	5
IMPORTANT: MANAGING MEDICATIONS	6
WHAT TO BRING TO RESIDENCE	7
WHAT NOT TO BRING TO RESIDENCE	7
WELCOME WEEK	8
PARENT/GUARDIAN NEWSLETTER	8
TUITION PAYMENTS	8
MARQUIS MEAL PLANS	8
THE RESIDENCE SERVICES OFFICE	9



RESIDENCE MOVE-IN

COLLEGE QUARTER RESIDENTS:

Tuesday, May 5, 2020 11 am – 4 pm Residence Services Office 128 Saskatchewan Hall 91 Campus Drive

Saskatchewan Hall is located in the courtyard behind Louis' Pub on campus. The office is located on the main floor of Saskatchewan Hall.

SEAGER WHEELER RESIDENTS:

Tuesday, May 5, 2020
11 am – 4 pm
Seager Wheeler MP Residence Services Office
103 Cumberland Avenue South



SPRING/SUMMER ROOM TRANSFER

For residents transferring to or within College Quarter and Seager Wheeler for the Spring/Summer term you may remain in your unit until your scheduled transfer date in **May 2020**. Your key card will expire on **April 30, 2020** so please ensure that you have it reprogrammed.

Residents moving into or within **College Quarter**, please visit the Residence Services Office between 9 am – 4 pm to pick up your keys and have your keycard/student card recoded to complete the room transfer and for access to your new unit. Residents of College Quarter, please contact Sothea Yang at 306-653-4410 or sothea.yang@colliers.com

Residents moving into or within **Seager Wheeler**, please visit the Seager Wheeler Office between 9 am – 4 pm to pick up your keys and have your keycard/student card recoded to complete the room transfer and for access to your new unit.

Residents of Voyageur Place, please contact Sitti Osman at 306-966-6786 or sitti.osman@usask.ca

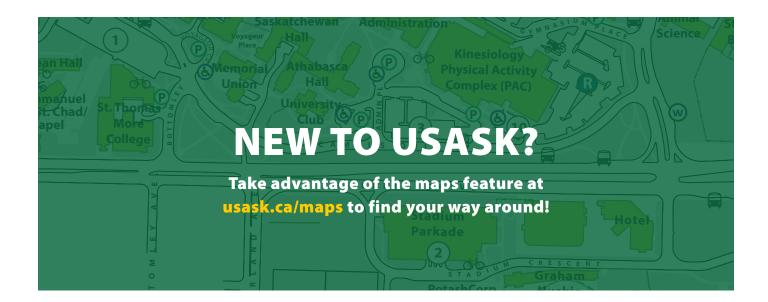
Move-out inspection instructions:

Move-out inspections will be performed by staff working on behalf of the University of Saskatchewan. You are not required to be present during the move-out inspection; however, **you are required to schedule the inspection**.

UNIT CONDITION REPORT

Once you have arrived in your new unit, you are required to submit a <u>Unit Condition Report</u> to report any existing deficiencies found in your unit. The deadline for the UCR submission is **May 12, 2020 or within seven days of your move-in date**.

If you choose to be present during the inspection, please wait at the entrance of your unit at your scheduled time to meet the staff member performing your inspection. Once your inspection is done, please return your keys and moveout immediately.



PARKING FOR MOVE-IN

Parking will be available in Lot 1 located in front of Place Riel. There are also several other pay lots around campus, as well as at Stadium Parkade and metered spaces around campus. View a list of USask pay lots and prices at **parking. usask.ca**. Download the University of Saskatchewan PayByPhone app to easily pay for metered parking at the following link: **usask.ca/parking/public/metered-or-pay-by-space-parking/PayByPhone.php**

Due to the heavy volume of vehicles in the lots surrounding the buildings, residents will be provided a maximum of 45 minutes to unload their vehicles. Once you've removed all of your belongings from your vehicle, it is recommended that you park at the nearby Stadium Parkade on College Drive, which has an affordable full-day parking rate, or at any of the metered or pay lots around campus. As a reminder, parking in accessibility parking spaces is prohibited.

OBTAINING YOUR TRANSIT U-PASS

Residents can activate their U-Pass following the Residence Move-In process.

After you obtain your student card, please proceed to the USSU Information Centre in Place Riel to obtain your U-Pass.



RESIDENT ASSISTANTS (RAS)

Resident Assistants (RAs) are student staff members that are the first point of contact for residents. Dedicated Spring/ Summer RAs are ready to answer your questions and can direct you to any campus location if needed.

RAs can support me by:

- Providing roommate meetings
- Providing programming in my residence to help me meet others and connect with my residence community
- Assisting me with challenges, conflicts, personal difficulties, service referrals and more
- Assistance if I've locked myself out of my unit between 7pm and 7am

RESIDENCE AGREEMENT AND RESIDENCE HANDBOOK

Along with the conditions outlined in your Residence Agreement, residents are strongly encouraged to review the Residence Handbook available at all times on the Residence website.

The Residence Handbook provides important information pertaining to your residency. Please also remember to accept the terms of your Residence Agreement in the Residence Housing Portal prior to Move-In. Any residents that are not enrolled, or have not signed their Agreement will not be provided keys on Move-In day.



HOW DO I ACCEPT THE TERMS OF MY RESIDENCE AGREEMENT BEFORE I MOVE IN?

STEP 1

Residence Agreements will be made available to students arriving in early April. Before accepting, you are required to read and understand the formal terms of your Residence Agreement. A copy of the Residence Agreement will be emailed to you following your acceptance. A draft is also available on the Residence Services website at all times.

STEP 2

Login to the Residence Housing Portal after April 1, 2020.

STEP 3

Go to your Residence Application

STEP 4

On the application step entitled "Residence Agreement Summary" read all the information provided, check the applicable check boxes required and then click the **I ACCEPT** button at the bottom of the screen.

WHAT ELSE DO I NEED BEFORE I MOVE-IN?

UNIVERSITY OF SASKATCHEWAN STUDENT ID CARD

Make sure to pre-order your student ID card through Paws. You will need to be registered in classes and have an NSID to do this. Your student ID card will become your room key and will hold your meal plan/RCC funds!

Student ID cards can be obtained at the University of Saskatchewan Bookstore. Pick up prior to checking in at Residence.

TENANT INSURANCE

All residents must obtain personal tenant insurance to cover their own personal belongings in the event of a building flood or fire.

Make sure to find out if you are covered under your parent's home insurance policy first.

UNIT CONDITION REPORT

All residents are required to submit an online Unit Condition Report (UCR) within seven days of Residence Move-In. Please remember that each resident has to complete this for their individual accommodation and there is a fee if the form is not submitted within seven days.

If you encounter any maintenance issues in your unit, please submit a maintenance work ticket through the **Residence Housing Portal** (under the Maintenance Tab).



A NOTE ON DELIVERY FOR PHARMACEUTICAL ITEMS

Living on campus gives you multiple advantages and makes life a lot easier: One being that you can have all your prescriptions transferred and filled at the local Pharmacy right on campus.

If you are unable to have your prescriptions filled locally, you may have prescriptions, medicine and/or other pharmaceutical items shipped to The Medicine Shoppe Pharmacy in Place Riel. This ensures that these items are being dealt with appropriately, including the capacity for correct storage of items which are not collected on the same day. This option is available only through working with Pharmacy staff. Deliveries for students with whom no prior arrangement has been made will be returned to sender.

It is the responsibility of each resident to make the appropriate arrangements and this can be done by contacting the pharmacy on campus to discuss which option best suits your needs. Please contact the Medicine Shoppe directly with any questions.

The Medicine Shoppe Pharmacy 343

122-1 Campus Drive (main floor of Place Riel) University of Saskatchewan Saskatoon, SK S7N 5A3 Telephone: 306-668-2256

Fax: 306-668-2257

Email: carla@campusmedicineshoppe.ca

The Residence Office accepts packages as an additional service to our students. However, we shall not be liable for any loss or damage to a parcel's contents including, but not limited to, items of a perishable nature (e.g. prescriptions, meal delivery packages, home-made treats).



WHAT TO BRING WITH YOU TO USASK RESIDENCE

NECESSITIES	BATHROOM SUPPLIES	☐ Ioiletry items such as hair dryer/
☐ Health care card and any personal medications/prescriptions	Toothpaste/brush, soap, shampoo/ conditioner	curling iron that operate on 110 Volts (60Hz and fit into Canadiar
☐ Glasses, contacts etc.	☐ Your preferred non-prescription	outlets)
☐ Important documents (e.g. passpor	t) medications (headache remedy or	☐ Alarm clock
$\ \square$ Contact information for family and	cough syrup)	
friends	☐ Towels/face cloths	MISCELLANEOUS
	☐ Toilet paper	□ School supplies
KITCHEN SUPPLIES	 Environmentally friendly cleaning 	☐ Study lamp
☐ Small amount of non-perishable	supplies	□ Clothes hangers
spices/dry ingredients from home		□ Power adapter
(that may not be available in	CLOTHING	☐ Internet cable (if applicable)
Saskatoon)	☐ Clothing for all seasons that can be	Power bar with surge protection
☐ Tea/coffee	layered	
☐ Cups/mugs	Warm clothing for winter (winter	
□ Plates/bowls	coat, mitts, boots)	
☐ Cooking utensils/cutlery/	☐ Sturdy outdoor shoes	
chopsticks		
□ Pots/pans	BEDROOM SUPPLIES	
$\ \square$ Microwave (not applicable to Grad	 Bedding: linens and comforter for 	
House)	twin XL mattress and pillow	
☐ Mini fridges are permitted	 Laundry bag/basket and laundry 	
☐ Groceries	detergent	




WHAT <u>NOT</u> TO BRING

The following items are not permitted in Residence and so we ask that you please do not bring them with you. This list is not all-inclusive. If you would like further information, please view the Residence Handbook, or contact the Residence Services Office in advance of moving in.

- · Stereo speaker systems
- Candles, incense, fireworks, sparklers, etc.
- Weapons of any kind including guns, knives, axes, pellet/BB guns and hunting or air rifles
- Hazardous chemicals/labs (the production of alcohol is also prohibited)
- · Room heating devices or alcohol lamps

- Pets
- Illegal substances
- Large furniture pieces (applicable to College Quarter, Graduate House and Seager Wheeler)
- Air conditioners
- · Deep freeze/freezers



PARENT/ GUARDIAN NEWSLETTER

The parent/guardian newsletter is a great way for parents to stay updated on what is happening in Residence! Sent at the beginning of each term, this newsletter includes important information for parents, key dates, payment options and residence events.

The <u>parent/guardian newsletter signup page</u> is available on the Residence Services website.

MARQUIS MEAL PLANS

Residents of College Quarter, Graduate House and McEown Park can purchase full meal plans at Marquis Culinary Centre if they'd like to take advantage of the daily nutritious meals that are deliciously prepared by our team of talented chefs and culinary staff. If you are interested, please visit the Culinary Services website for more information and check out their menu items featured daily!

TUITION PAYMENTS

Avoid payment lineups and easily pay your tuition online through your PAWS Tuition and Fees Channel. Student Accounts is open during regular business hours Monday through Friday between 8:30 am - 4:30 pm. Students can pay in-person using cheque, credit or debit card on the main floor in the Administration Building, 105 Administration Place.



THE RESIDENCE SERVICES OFFICE

Located on the main floor of Saskatchewan Hall (128 Saskatchewan Hall, 91 Campus Drive), our friendly team of residence services professionals can help you with any of the items below and much more. Contact the Residence Services Office at anytime to speak with an experienced member of our team!

Questions about your hall
Assistance with Residence applications
Rent and ROAF payments (can also be made online)
Rent payment deadlines (May 11, 2020)
Understanding the terms of your Residence Agreement
Unit transfers
Connecting you with RAs or Student Life Coordinators
Assistance with the Residence Housing Portal and forms











